ZENVIDA

Product name: Zenvida Club Chair

SKU: 245-CLUBCHR

EMAIL: priority@zenvidahome.com

TEL: 855-349-4327 http://bit.ly/ZENVIDA

## Don't Panic! We are here for you.

## STOP

Call 855-349-4327 9AM-5PM EST M-F OR

email: priority@zenvidahome.com anytime for help with this product.


Reaching out via product review, marketplace email, social media or leaving seller feedback may cause a delay in response. If you have questions about this product or need anything, please contact us. You are our priority!

## \*\*\*WARNING\*\*\*

Power tools may strip bolts or screws. Hand tighten bolts to only about 75% tight. Do NOT completely tighten any bolt during assembly until all bolts are connected.

EMAIL: priority@zenvidahome.com WEB: http://bit.ly/ZENVIDA TEL: 855-349-4327

## ZENVIDA

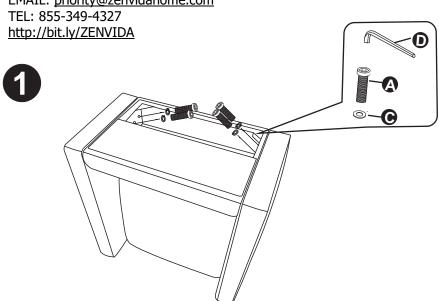


	CODE	PARTS	QTY.
HARDWARE LIST	Α	M8x40MM	4
	В	M8x60MM	8
	С	©	12
HA	D	ALLEN KEY	1
	E		4

Product name: Zenvida Club Chair

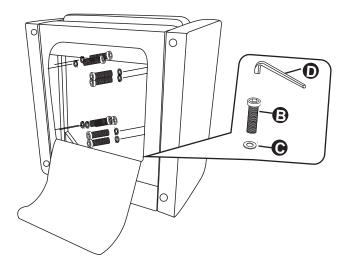
SKU: 245-CLUBCHR

EMAIL: <a href="mailto:priority@zenvidahome.com">priority@zenvidahome.com</a>



Put the screws in the holes, tight the screws, but not too tight, 90% is ok.





Put the screws in the holes, tight the screws, but not too tight, 90% is ok.

EMAIL: priority@zenvidahome.com WEB: http://bit.ly/ZENVIDA TEL: 855-349-4327

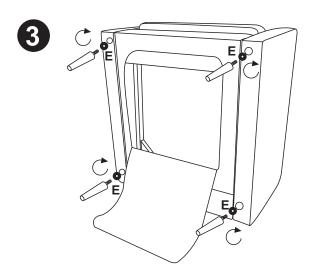
ZENVIDA

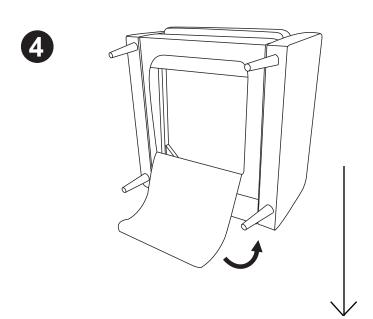
Product name: Zenvida Club Chair

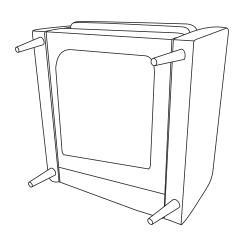
SKU: 245-CLUBCHR

EMAIL: priority@zenvidahome.com

TEL: 855-349-4327 http://bit.ly/ZENVIDA







Tight all the screws to 100% Stick the black part on the seat

EMAIL: priority@zenvidahome.com WEB: http://bit.ly/ZENVIDA TEL: 855-349-4327